
HAYNES BOONE

Haynes Boone Energy Bank Price Deck Survey: Spring 2023



Haynes Boone Energy Bank Price Deck Survey Overview

Every spring and fall, banks reset the lending limits to oil and gas producers ("the borrowing base"). We survey energy bankers twice a year and ask them to provide us with their current oil and gas price decks, which are used to determine oil and gas producers' borrowing bases. We received the spring version of these oil and gas price decks from 24 banks in March 2023. We have analyzed the data and prepared the following report, which is the eighth in our series that began in 2019.

Our survey is one of the leading sources of information for producers and energy lenders to read the pulse of senior debt markets and the availability of secured credit for oil and gas producers.


The borrowing base is determined by a number of factors. Each energy lender has its own proprietary algorithm to determine its borrowing base. Future expectations of commodity prices (the price deck) over the life of the loan are not the sole determiner. However, they are a principal variable in a bank's calculations. Therefore, predictions regarding future borrowing base redeterminations are heavily influenced by future commodity price expectations.

Haynes Boone Energy Bank Price Deck Survey Key Takeaways – Spring 2023

- 1. Our Spring 2023 Energy Bank Price Deck Survey includes data from 24 energy banks compared to data from 23 energy banks in our Fall 2022 Survey. There were three new energy banks that participated and provided data for Spring 2023. Most of the participants are regional banks that target smaller loans to independent oil and gas producers while a few European banks have exited the U.S. reserve-based loan (RBL) space.
- 2. Consistent with the NYMEX forward curve, Spring 2023 price decks for oil track closely with last Fall's price decks, albeit starting off \$1.50 lower in the near term. A much greater delta can be seen comparing last Fall's mean Gas Base Case prices to this Spring's prices. Spring Gas Base Case prices start out at \$2.79 compared to last Fall's projected price of \$4.34, roughly a 35% decrease. In the later years, 2026-2032, gas prices more closely track last Fall's projections. However, because banks apply an annual discount factor to projected value of reserves, this substantial reduction in the first couple years of price projections can have an impact on this Spring's Borrowing Base redeterminations for gas-heavy producers.
- 3. As can be seen from a review of the graphs that follow for oil and gas base and sensitivity case projections, banks display greater variation in price expectation in their base case scenarios than in the more conservative sensitivity case price projections. This is consistent with our prior price deck survey results over the last four years. Note that in the graphs that follow, for purposes of displaying the data where two or more banks have the same projected price for a certain date, the price points on the graphs have been adjusted slightly to better distinguish each bank.

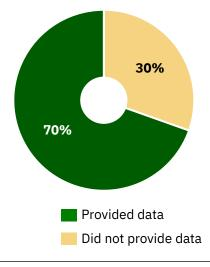
Haynes Boone Energy Bank Price Deck Survey By the Numbers: Fall 2022 and Spring 2023 Data

Fall 2022




- √ 30 banks invited to participate
- √ 23 banks responded
- √ 77% participation rate

Sensitivity Analysis

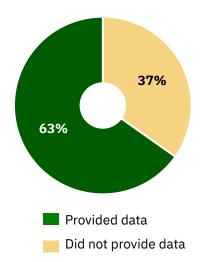


Spring 2023



- √ 30 banks invited to participate
- ✓ 24 banks responded
- √ 80% participation rate

Sensitivity Analysis



63% of the 24 banks provided sensitivity cases for their Spring 2023 price decks.

70% of the 23 banks

provided sensitivity

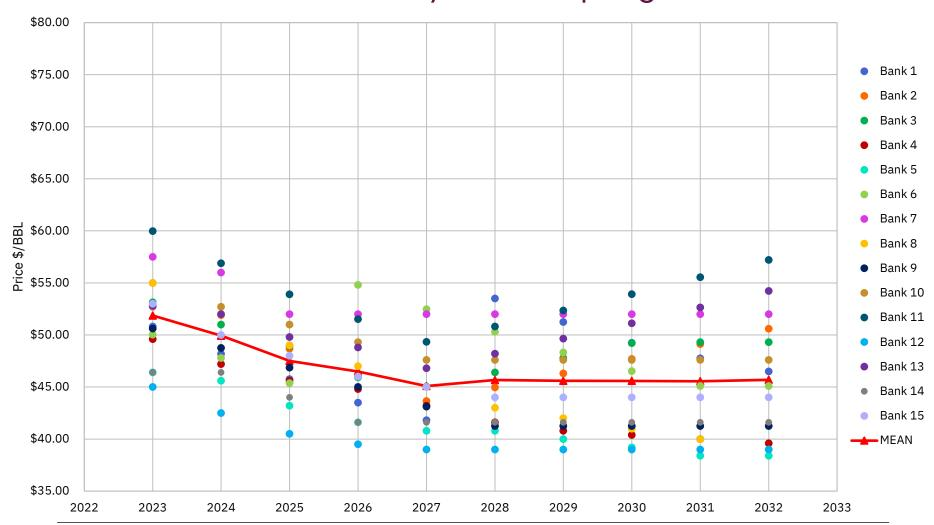
cases for their Fall

2022 price decks.

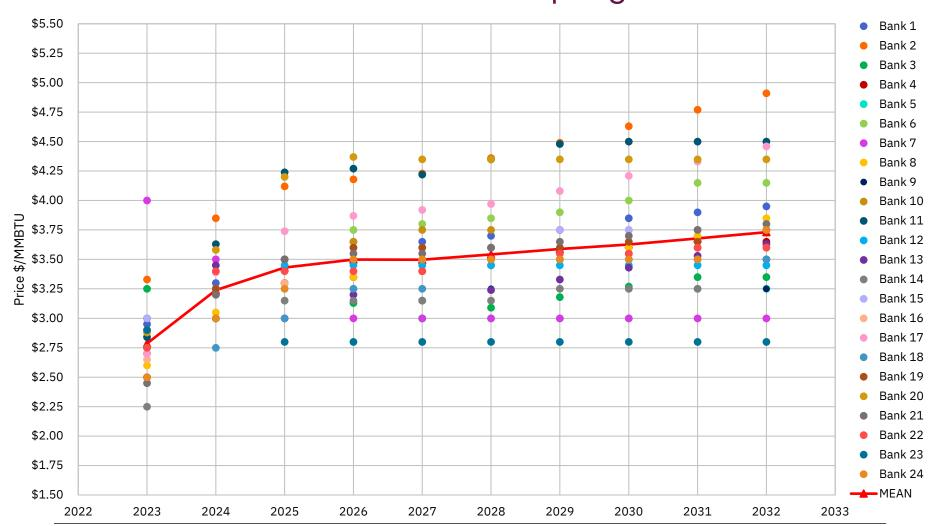
Haynes Boone Energy Bank Price Deck Survey Oil Base Case – Spring 2023



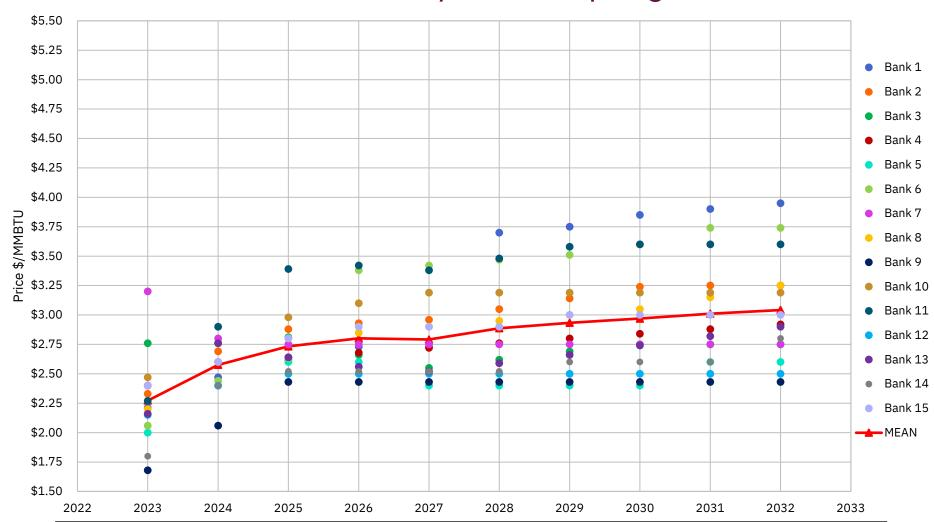
Haynes Boone Energy Bank Price Deck Survey Oil Sensitivity Case – Spring 2023



Haynes Boone Energy Bank Price Deck Survey Gas Base Case – Spring 2023



Haynes Boone Energy Bank Price Deck Survey Gas Sensitivity Case – Spring 2023



Haynes Boone Energy Bank Price Deck Survey Oil Base Case – Fall 2022 vs. Spring 2023



Haynes Boone Energy Bank Price Deck Survey Oil Sensitivity Case – Fall 2022 vs. Spring 2023



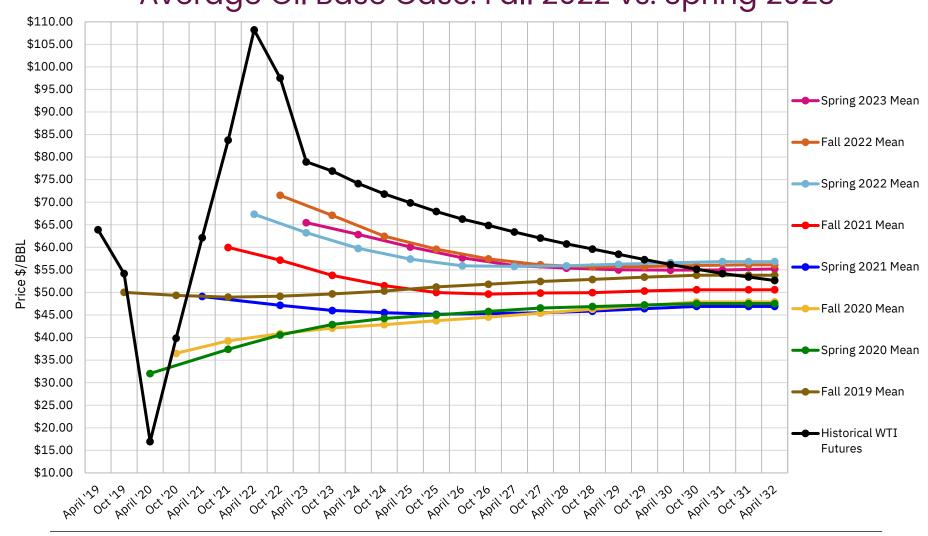
Haynes Boone Energy Bank Price Deck Survey Gas Base Case – Fall 2022 vs. Spring 2023



Haynes Boone Energy Bank Price Deck Survey Gas Sensitivity Case – Fall 2022 vs. Spring 2023

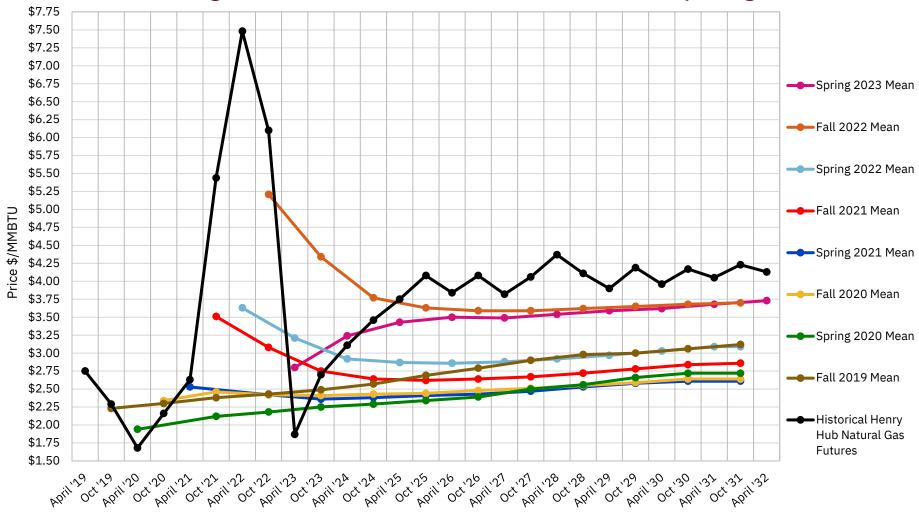


Haynes Boone Energy Bank Price Deck Survey Average Oil Base Case: Fall 2022 vs. Spring 2023



Haynes Boone Energy Bank Price Deck Survey

Average Gas Base Case: Fall 2022 vs. Spring 2023



Haynes Boone Energy Bank Price Deck Survey Participating Banks – Spring 2023

We would like to acknowledge and thank the following banks that participated in our Spring 2023 Survey:

- Amegy Bank
- Arvest Bank
- Barclays
- BOK Financial
- Cathay Bank
- **a** Citizens Financial Group
- East West Bank
- First Horizon Bank
- First International Bank & Trust

- Frost Bank
- ▲ Gulf Capital Bank
- Pegasus Bank
- Sumitomo Mitsui Banking Corporation
- Truist Securities
- **U.S. Bank**
- WaFd Bank
- Wells Fargo
- West Texas National Bank

Haynes Boone Energy Reports

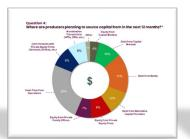
Haynes Boone's oil and gas lawyers have been helping clients make the right connections and navigate the ever-changing legal maze to successfully close deals. Take advantage of our reports, surveys and publications that help keep you one step ahead:

Current Reports:


- Haynes Boone and EnerCom Oil & Gas ESG Tracker: our report that
 monitors how oil and gas companies are responding to the growing
 demand that they advance and develop ESG policies and communicate
 them to investors, lenders, regulators and other stakeholders.
- Borrowing Base Redeterminations Survey: a forward-looking survey that reveals what lenders, borrowers and others in the industry expect regarding the borrowing base redeterminations in light of oil price uncertainty.
- Energy Bank Price Deck Survey: our survey that compiles oil and gas price decks from leading energy banks and serves as an indication of price expectations used to determine producers' borrowing bases under reserve-based loans.


<u>Historic Reports (2015 - 2021):</u>

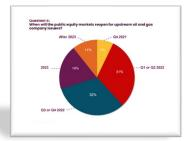
- Midstream Report: includes details on midstream companies that have filed for bankruptcy since 2015.
- **Oil Patch Bankruptcy Monitor**: includes details on oil and gas producers that have filed for bankruptcy since 2015.
- **Oilfield Services Bankruptcy Tracker**: includes details on oilfield services companies that have filed for bankruptcy since 2015.











Primary Contacts



BUDDY CLARK
Partner, Houston
713.547.2077
buddy.clark@haynesboone.com



NEAL KAMINSKY
Partner, Houston
713.547.2542
neal.kaminsky@haynesboone.com



BRADLEY RICHARDS Senior Counsel, Houston 713.547.2028 brad.richards@haynesboone.com



AUSTIN ELAM
Partner, Houston
713.547.2122
austin.elam@haynesboone.com



PHIL LOOKADOO
Partner, Washington, D.C.
202.654.4510
phil.lookadoo@haynesboone.com



MICHAEL COOPER
Counsel, Dallas
214.651.5465
michael.cooper@haynesboone.com



MIKE FREEMAN
Partner, Dallas
214.651.5362
michael.freeman@haynesboone.com



KIM MAI Partner, Houston 713.547.2029 kim.mai@haynesboone.com



REEM ABDELRAZIK
Associate, Houston
713.547.2998
reem.abdelrazik@haynesboone.com



KRAIG GRAHMANN
Partner, Houston
713.547.2048
kraig.grahmann@haynesboone.com



JIM MARKUS
Partner, Dallas
214.651.5366
james.markus@haynesboone.com



CAMIE CARLOCK MCKEE
Associate, Dallas
214.651.5511
camie.mckee@haynesboone.com



SCOTT HELBING Partner, Dallas 214.651.5532 scott.helbing@haynesboone.com



LAURA MARTONE
Partner, New York
212.835.4817
laura.martone@haynesboone.com



ELLEN CONLEY
Associate, Houston
713.547.2204
ellen.conley@haynesboone.com



TIM JOHNSTON
Partner, Dallas
214.651.5135
tim.johnston@haynesboone.com



JEFF NICHOLS
Partner, Houston
713.547.2052
jeff.nichols@haynesboone.com



CHRIS REAGEN
Associate, Denver
303.382.6212
chris.reagen@haynesboone.com

OUR OFFICES

AUSTIN

600 Congress Avenue Suite 1300 Austin, TX 78701 United States of America

T +1 512.867.8400 +1 512.867.8470

FORT WORTH

301 Commerce Street Suite 2600 Fort Worth, TX 76102 United States of America

Т +1 817.347.6600 F +1 817.347.6650

CHARLOTTE

620 S. Tryon Street Suite 375 Charlotte, NC 28202 United States of America

T +1 980.771.8200 F +1 980.771.8201

HOUSTON

1221 McKinney Street Suite 4000 Houston, TX 77010 United States of America

T +1 713.547.2000 F +1 713.547.2600

525 University Avenue

United States of America

Palo Alto, CA 94301

T +1 650.687.8800

F +1 650.687.8801

PALO ALTO

Suite 300

CHICAGO

180 N. LaSalle Street Suite 2215 Chicago, IL 60601 United States of America

T +1 312.216.1620 F +1 312.216.1621

LONDON

1 New Fetter Lane London, EC4A 1AN United Kingdom

T +44 (0)20 8734 2800 F +44 (0)20 8734 2820

United States of America

T +1 210.978.7000

DALLAS

2323 Victory Avenue Suite 700 Dallas, TX 75219 United States of America

T +1 214.651.5000 F +1 214.651.5940

MEXICO CITY

Chapultepec Uno. Av. Paseo de la Reforma 509, piso 21., Col. Cuauhtémoc Cp. 06500, CDMX Alcaldía Cuauhtémoc. Mexico City, Mexico

T +52.55.5249.1800 +52.55.5249.1801

SAN FRANCISCO

United States of America

F +1 415.293.8901

DALLAS - NORTH

6000 Headquarters Drive Suite 200 Plano, TX 75024 United States of America

T+1972.739.6900 F+1972.680.7551

NEW YORK

30 Rockefeller Plaza 26th Floor New York, NY 10112 United States of America

T +1 212.659.7300 F +1 212.918.8989

SHANGHAI

NORTHERN

DENVER

Suite 2200

675 15th Street

Denver, CO 80202

T+1303.382.6200

F+1 303.382.6210

United States of America

VIRGINIA

8000 Towers Crescent Drive, Suite 900 Tysons Corner, VA 22182 United States of America

T+1703.847.6300 F+1703.847.6312

THE WOODLANDS

10001 Woodloch Forest Drive Suite 200 The Woodlands, TX 77380 United States of America

T +1 713.547.2100 F +1 713.547.2101

ORANGE COUNTY

600 Anton Boulevard Suite 700 Costa Mesa, CA 92626 United States of America

T +1 949.202.3000 F +1 949.202.3001

WASHINGTON, D.C.

800 17th Street NW Suite 500 Washington, D.C. 20006 United States of America

+1 202.654.4500 +1 202.654.4501

SAN ANTONIO

112 East Pecan Street **Suite 1200** San Antonio, TX 78205

F +1 210.978.7450

275 Battery Street Suite 1850 San Francisco, CA 94111

T +1 415.293.8900

Shanghai International Finance Center, Tower 2 Unit 3620, Level 36 8 Century Avenue, Pudong Shanghai 200120 P.R. China

T +86.21.6062.6179 F +86.21.6062.6347