## HAYNES BOONE

# Haynes Boone Energy Bank Price Deck Survey: Fall 2023

November 2023



# Haynes Boone Energy Bank Price Deck Survey Overview

Every spring and fall, banks reset the lending limits to oil and gas producers ("the borrowing base"). We survey energy bankers twice a year and ask them to provide us with their current oil and gas price decks, which are used to determine oil and gas producers' borrowing bases. We received the fall version of these oil and gas price decks from 25 banks in October 2023. We have analyzed the data and prepared the following report, which is the ninth in our series that began in 2019.

Our survey is one of the leading sources of information for producers and energy lenders to read the pulse of senior debt markets and the availability of secured credit for oil and gas producers.


The borrowing base is determined by several factors. Each energy lender has its own proprietary algorithm to determine its borrowing base. Future expectations of commodity prices (the price deck) over the life of the loan are not the sole determiner. However, they are a principal variable in a bank's calculations. Therefore, predictions regarding future borrowing base redeterminations are heavily influenced by future commodity price expectations.

# Haynes Boone Energy Bank Price Deck Survey Key Takeaways – Fall 2023

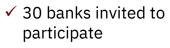
- 1. Our Fall 2023 Energy Bank Price Deck Survey includes data from 25 energy banks compared to data from 24 energy banks in our Spring 2023 Survey. Most of the participants are regional banks that target smaller loans to independent oil and gas producers while a few European banks have exited the U.S. reserve-based loan (RBL) space.
- 2. The Fall 2023 price decks for oil are higher relative to the price decks in Spring 2023, with the delta a little over \$4 in the short term and decreasing in the later years. There is a smaller difference in the price decks for natural gas, with gas prices in the Fall 2023 survey slightly lower than in the Spring 2023 survey. The gas price decline continues the downward trend from last Fall's mean Base Case projected price of \$4.34.
- 3. The slight decline in natural gas prices relative to the Spring 2023 price deck survey reflect the sustained slide in natural gas prices throughout 2023 as mild temperatures throughout the U.S. resulted in reduced demand for natural gas that was not offset by rising demand for liquefied natural gas to Asia and Europe.
- 4. The increase in oil prices in the Fall 2023 oil price decks is consistent with the sharp rise in oil prices in mid-2023. Higher short-term oil prices can be linked to cuts made by OPEC, but there continues to be concerns over potential waning demand.

Haynes Boone Energy Bank Price Deck Survey By the Numbers: Spring 2023 and Fall 2023 Data

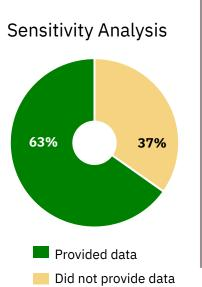
## Spring 2023




63% of the 24 banks provided sensitivity cases for their Spring 2023 price decks.



- ✓ 24 banks responded
- ✓ 80% participation rate



## Fall 2023

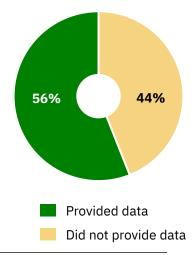


cases for their Fall

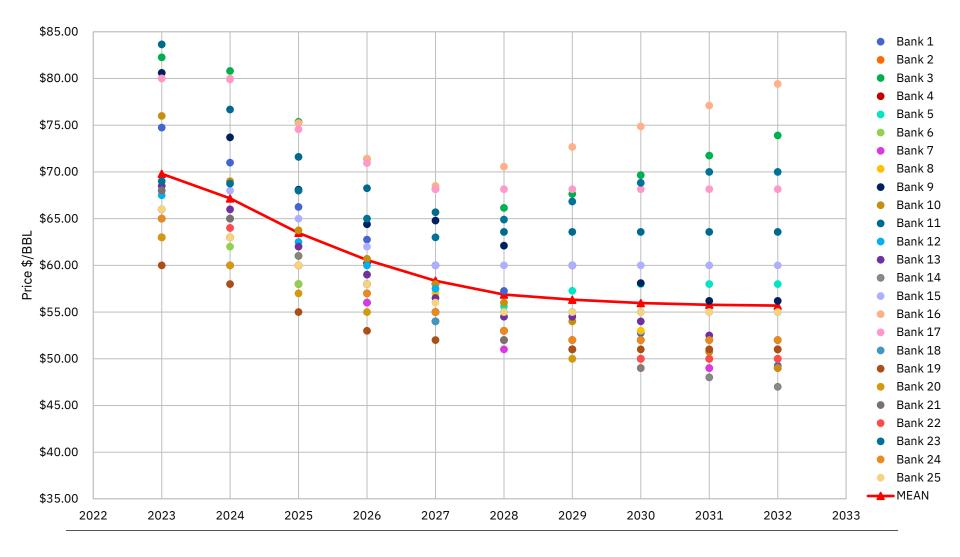
2023 price decks.

- ✓ 30 banks invited to participate
- ✓ 25 banks responded
- ✓ 83% participation rate

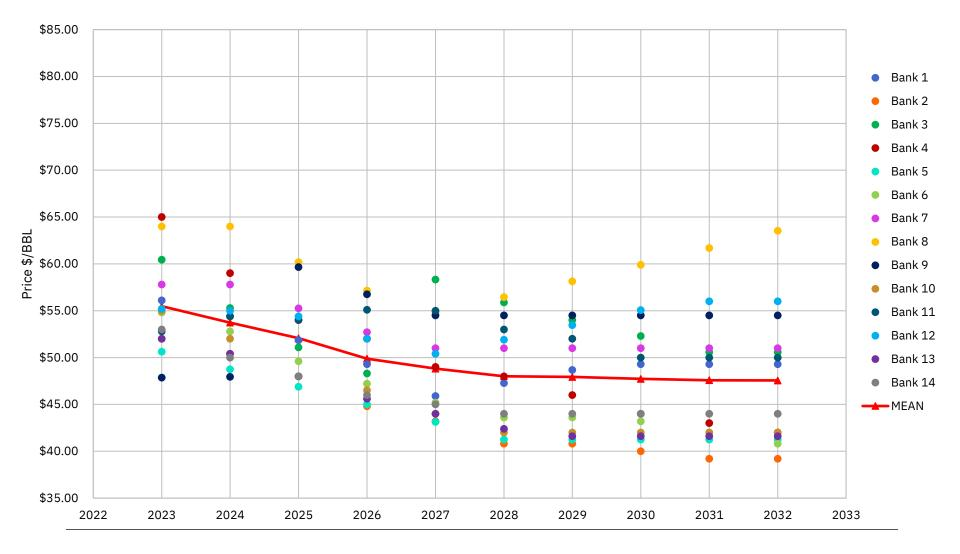
### Sensitivity Analysis



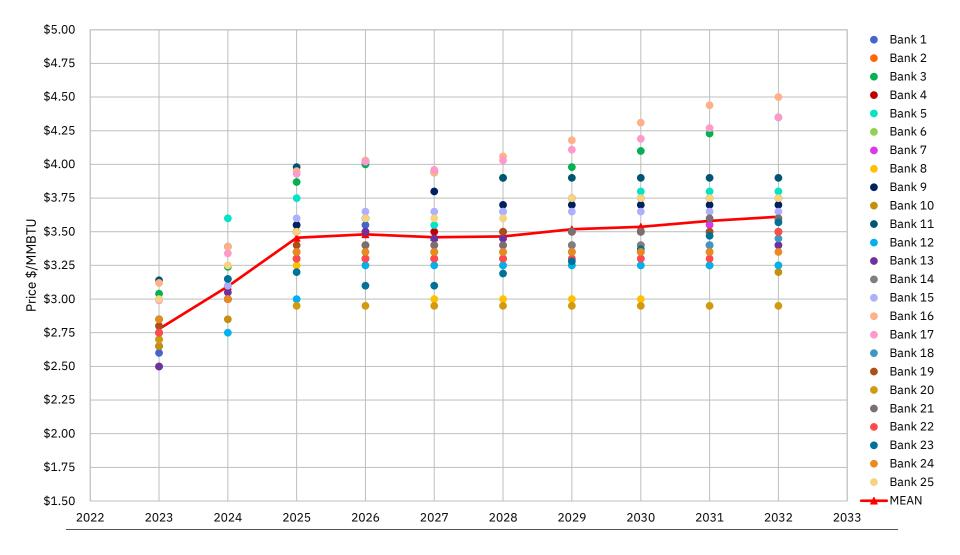
# Haynes Boone Energy Bank Price Deck Survey Oil Base Case – Fall 2023



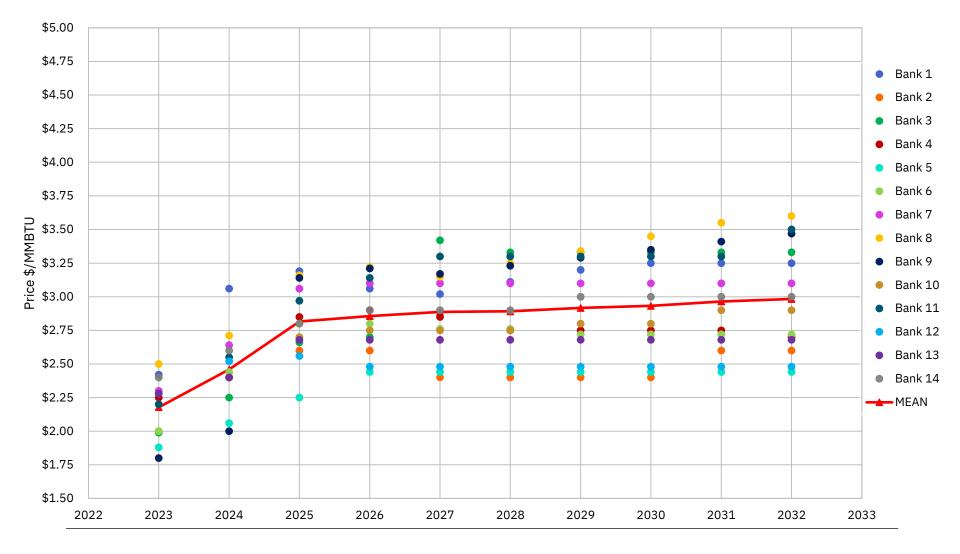
# Haynes Boone Energy Bank Price Deck Survey Oil Sensitivity Case – Fall 2023



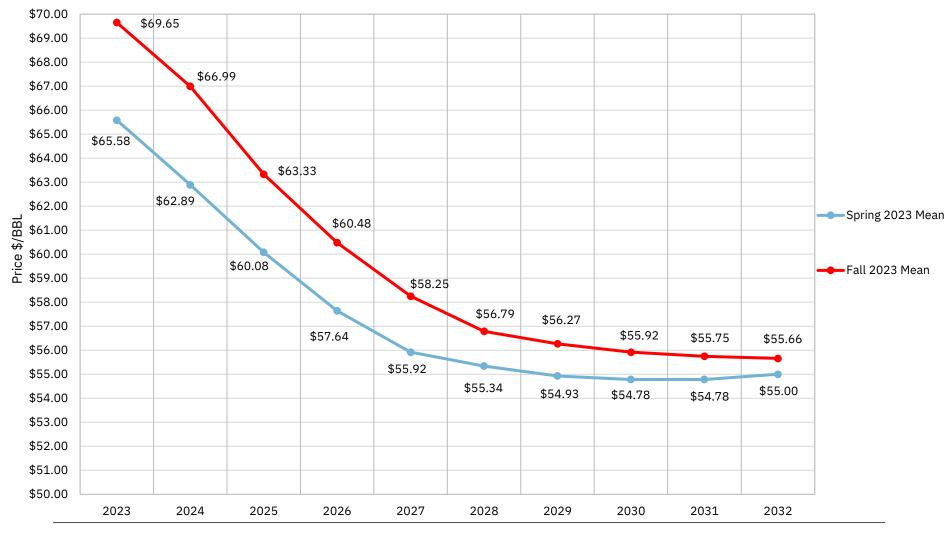
# Haynes Boone Energy Bank Price Deck Survey Gas Base Case – Fall 2023



# Haynes Boone Energy Bank Price Deck Survey Gas Sensitivity Case – Fall 2023

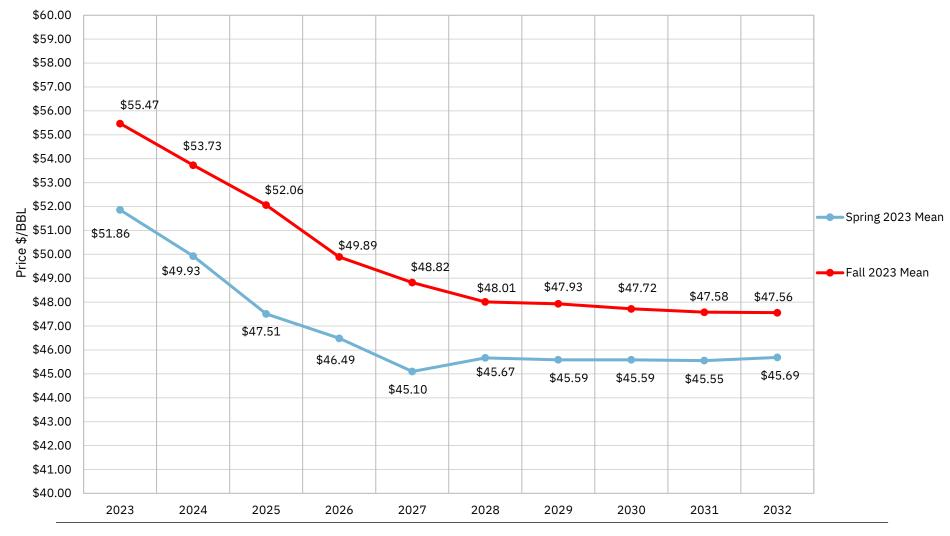


# Haynes Boone Energy Bank Price Deck Survey Oil Base Case – Spring 2023 vs. Fall 2023



This chart displays the cumulative mean for the spring 2023 and fall 2023 price decks.

## Haynes Boone Energy Bank Price Deck Survey Oil Sensitivity Case – Spring 2023 vs. Fall 2023



This chart displays the cumulative mean for the spring 2023 and fall 2023 price decks.

## Haynes Boone Energy Bank Price Deck Survey Gas Base Case – Spring 2023 vs. Fall 2023



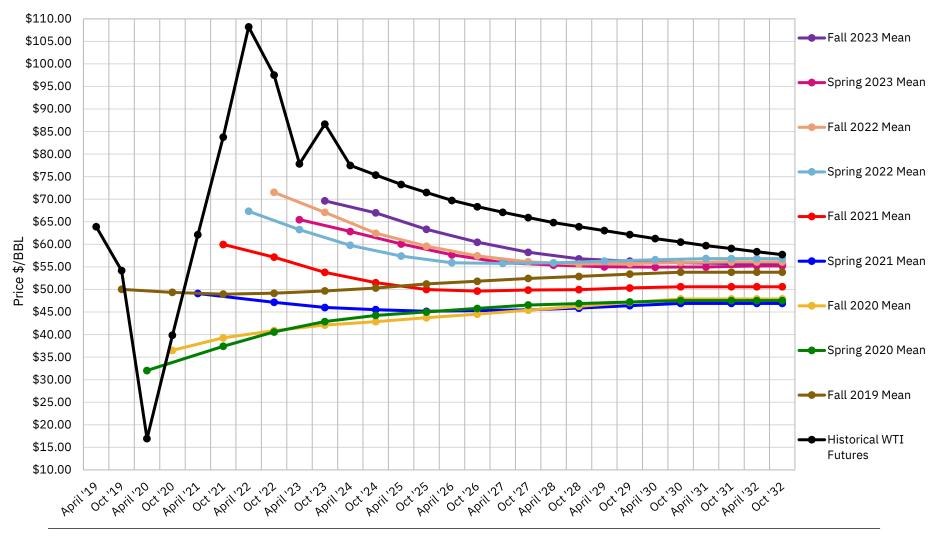
This chart displays the cumulative mean for the spring 2023 and fall 2023 price decks.

# Haynes Boone Energy Bank Price Deck Survey Gas Sensitivity Case – Spring 2023 vs. Fall 2023



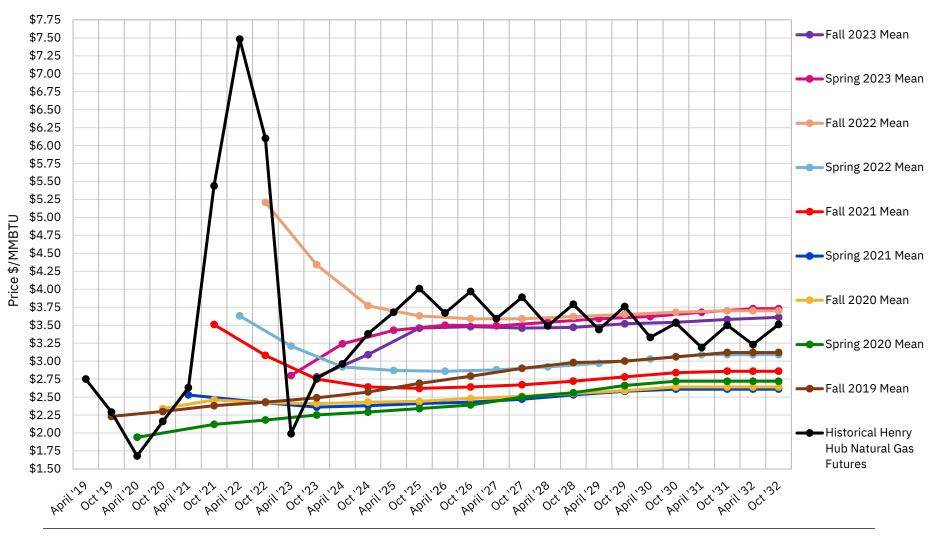
This chart displays the cumulative mean for the spring 2023 and fall 2023 price decks.

# Haynes Boone Energy Bank Price Deck Survey Average Oil Base Case: Spring 2023 vs. Fall 2023



This chart displays the cumulative mean for price decks from fall 2019 through fall 2023 (the nine periods in which we have conducted our survey).

# Haynes Boone Energy Bank Price Deck Survey Average Gas Base Case: Spring 2023 vs. Fall 2023



This chart displays the cumulative mean for price decks from fall 2019 through fall 2023 (the nine periods in which we have conducted our survey).

# Haynes Boone Energy Bank Price Deck Survey Participating Banks – Fall 2023

We would like to acknowledge and thank the following banks that participated in our Fall 2023 Survey:

- Barclays
- BOK Financial
- Capital One
- Cathay Bank
- CIBC
- Citizens Bank
- Comerica Bank
- East West Bank
- First Horizon Bank
- First International Bank & Trust

- Frost Bank
- Gulf Capital Bank
- Modern Bank
- Pegasus Bank
- Sumitomo Mitsui Banking Corporation
- Texas Capital Bank
- 🟛 🛛 U.S. Bank
- 🏛 🛛 WaFd Bank
- Wells Fargo Bank
- West Texas National Bank

## Haynes Boone Energy Reports

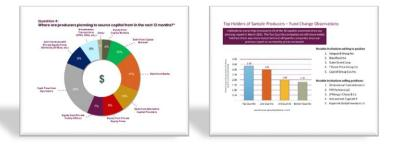
Haynes Boone's oil and gas lawyers have been helping clients make the right connections and navigate the ever-changing legal maze to successfully close deals. Take advantage of our reports, surveys and publications that help keep you one step ahead:

### **Current Reports:**


- **Borrowing Base Redeterminations Survey:** a forward-looking survey that reveals what lenders, borrowers and others in the industry expect regarding the borrowing base redeterminations in light of oil price uncertainty.
- Energy Bank Price Deck Survey: our survey that compiles oil and gas price decks from leading energy banks and serves as an indication of price expectations used to determine producers' borrowing bases under reserve-based loans.

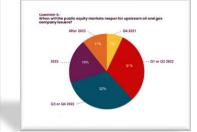
### Historic Reports (2015 - 2023):

- **Midstream Report**: includes details on midstream companies that have filed for bankruptcy since 2015.
- **Oil Patch Bankruptcy Monitor**: includes details on oil and gas producers that have filed for bankruptcy since 2015.
- **Oilfield Services Bankruptcy Tracker**: includes details on oilfield services companies that have filed for bankruptcy since 2015.
- Haynes Boone and EnerCom Oil & Gas ESG Tracker: our report that monitors how oil and gas companies are responding to the growing demand that they advance and develop ESG policies and communicate them to investors, lenders, regulators and other stakeholders.









## **Primary Contacts**



BUDDY CLARK Partner, Houston 713.547.2077 buddy.clark@haynesboone.com



AUSTIN ELAM Partner, Houston 713.547.2122 austin.elam@haynesboone.com



MIKE FREEMAN Partner, Dallas 214.651.5362 michael.freeman@haynesboone.com

kraig.grahmann@haynesboone.com

**KRAIG GRAHMANN** 

Partner, Houston

SCOTT HELBING

Partner, Dallas

214.651.5532

713.547.2048



NEAL KAMINSKY Partner, Houston 713.547.2542 neal.kaminsky@haynesboone.com



PHIL LOOKADOO Partner, Washington, D.C. 202.654.4510 phil.lookadoo@haynesboone.com

KIM MAI Partner, Houston 713.547.2029 kim.mai@haynesboone.com

JIM MARKUS Partner, Dallas 214.651.5366 james.markus@haynesboone.com



LAURA MARTONE Partner, New York 212.835.4817 laura.martone@haynesboone.com



TIM JOHNSTON Partner, Dallas 214.651.5135 tim.johnston@haynesboone.com

scott.helbing@haynesboone.com



JEFF NICHOLS Partner, Houston 713.547.2052 jeff.nichols@haynesboone.com



BRADLEY RICHARDS Senior Counsel, Houston 713.547.2028 brad.richards@haynesboone.com



MICHAEL COOPER Counsel, Dallas 214.651.5465 michael.cooper@haynesboone.com



REEM ABDELRAZIK Associate, Houston 713.547.2998 reem.abdelrazik@haynesboone.com



CAMIE CARLOCK MCKEE Associate, Dallas 214.651.5511 camie.mckee@haynesboone.com



ELLEN CONLEY Associate, Houston 713.547.2204 ellen.conley@haynesboone.com



CHRIS REAGEN Associate, Denver 303.382.6212 chris.reagen@haynesboone.com

### **OUR OFFICES**

### AUSTIN

600 Congress Avenue Suite 1300 Austin, TX 78701 United States of America

T +1 512.867.8400 F +1 512.867.8470

### FORT WORTH

301 Commerce Street Suite 2600 Fort Worth, TX 76102 United States of America

T +1 817.347.6600 F +1 817.347.6650

### ORANGE COUNTY

600 Anton Boulevard Suite 700 Costa Mesa, CA 92626 United States of America

T +1 949.202.3000 F +1 949.202.3001

### WASHINGTON, D.C.

800 17th Street NW Suite 500 Washington, D.C. 20006 United States of America

T +1 202.654.4500 F +1 202.654.4501

### **CHARLOTTE**

620 S. Tryon Street Suite 375 Charlotte, NC 28202 United States of America

T +1 980.771.8200 F +1 980.771.8201

### HOUSTON

1221 McKinnev Street Suite 4000 Houston, TX 77010 United States of America

T +1 713.547.2000 F +1 713.547.2600

#### PALO ALTO

525 University Avenue Suite 300 Palo Alto, CA 94301 United States of America

T +1 650.687.8800 F +1 650.687.8801

### **CHICAGO**

180 N. LaSalle Street Suite 2215 Chicago, IL 60601 United States of America

T +1 312.216.1620 F +1 312.216.1621

### LONDON

1 New Fetter Lane London, EC4A 1AN United Kingdom

T +44 (0)20 8734 2800 F +44 (0)20 8734 2820

### SAN ANTONIO

**112 East Pecan Street** Suite 1200 San Antonio, TX 78205 United States of America

T +1 210.978.7000 F +1 210.978.7450

### DALLAS

2801 N. Harwood Street Suite 2300 Dallas, TX 75201 United States of America

T +1 214.651.5000 F +1 214.651.5940

### MEXICO CITY

Torre Chapultepec Uno Av. Paseo de la Reforma 509 Piso 21, Col. Cuauhtémoc Alcaldía Cuauhtémoc CP. 06500, CDMX Mexico

T +52.55.5249.1800 F +52.55.5249.1801

#### SAN FRANCISCO

275 Battery Street Suite 1850 San Francisco, CA 94111 United States of America

T +1 415.293.8900 F +1 415.293.8901

### **DALLAS - NORTH**

6000 Headquarters Drive Suite 200 Plano, TX 75024 United States of America

T+1972.739.6900

#### **NEW YORK**

30 Rockefeller Plaza 26th Floor New York, NY 10112 United States of America

T +1 212.659.7300 F +1 212.918.8989

### SHANGHAI

Shanghai International Finance Center, Tower 2 Unit 3620, Level 36 8 Century Avenue, Pudong Shanghai 200120 P.R. China

T +86.21.6062.6179 F +86.21.6062.6347

### DENVER

675 15th Street Suite 2200 Denver, CO 80202 United States of America

T+1 303.382.6200 F +1 303.382.6210

### NORTHERN VIRGINIA

8000 Towers Crescent Drive. Suite 900 Tysons Corner, VA 22182 United States of America

T+1703.847.6300 F +1 703.847.6312

### THE WOODLANDS

Two Hughes Landing 1790 Hughes Landing Boulevard Suite 500 The Woodlands, TX 77380 United States of America

T +1713.547.2100 F +1 713.547.2101

F +1 972.680.7551